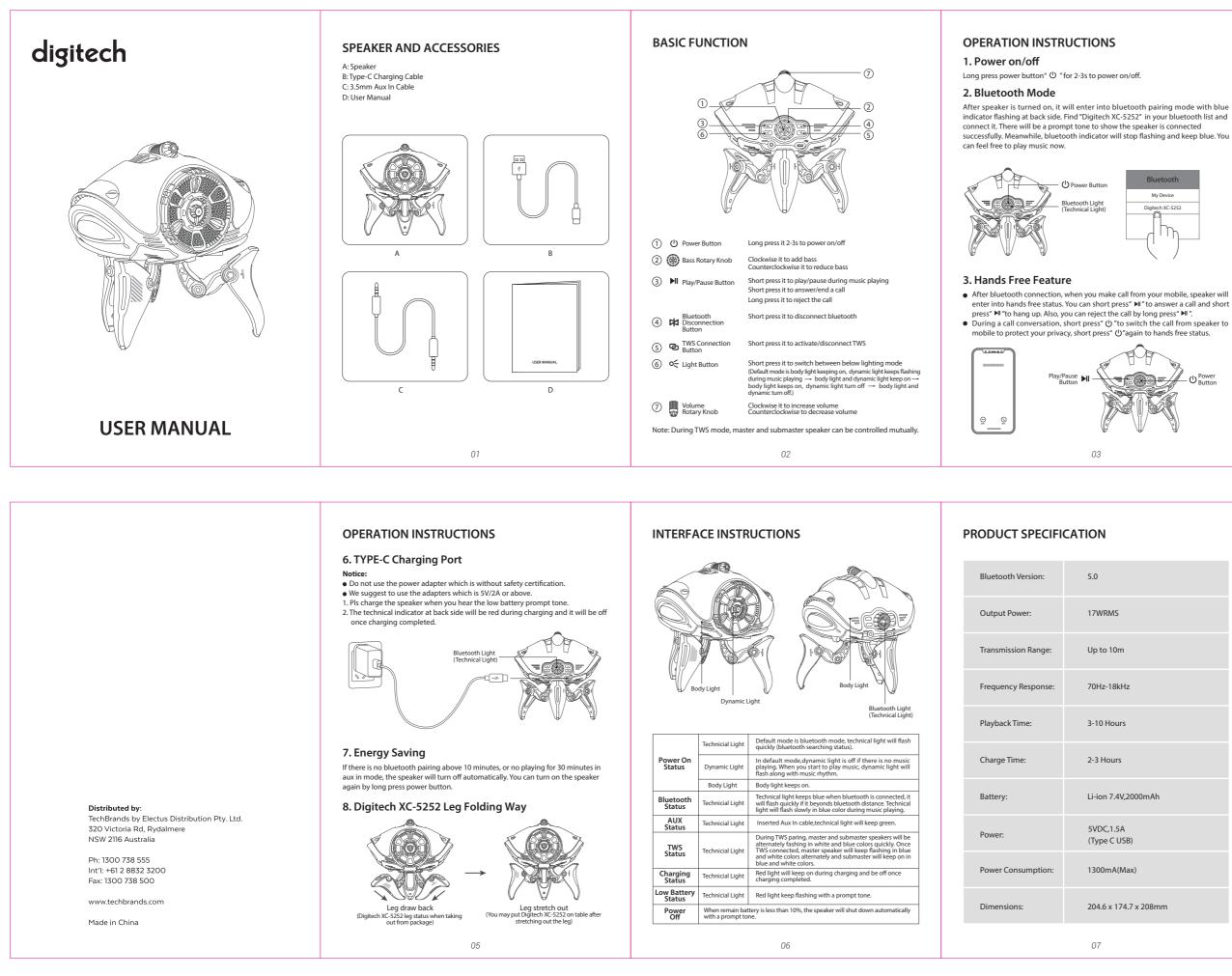
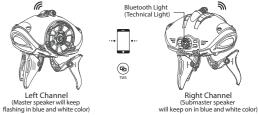
尺寸:85*125mm 材质:128g双铜单色双面印刷(折页)



OPERATION INSTRUCTIONS

4. TWS Stereo Playing

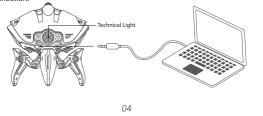
- 1. Turn on the two speakers and blue indicators will flash quickly.
- Short press[®] ^(C) buttons from two speakers, the blue indicators will turn to alternately flashing white and blue colors. 3. After 1-2 seconds, the two speakers will pair automatically. Once tws connected
- submaster speaker will keep on in blue and white colors and it will be right channel, master speaker will keep flashing in blue and white color, it will be left channel. 4. Open the setting and find "Digitech XC-5252" from mobile, click it and then
- your mobile will pair with the two speakers and both master and submaster speakers will keep on in blue and white color.
 5. Short press" The "button again to disconnect TWS.



flashing in one one Notice: For TWS pairing, pls make sure two speakers connect first. After that, co ned on and under bluetooth pairing stat

5. Aux In Feature

The speaker also features 1x AUX audio in port, simply connect the speaker with your device with the 3.5mm jack audio cable and it will switch to AUX mode automatically. The green light will be on, and then you can play music via wired connection



FREQUENTLY ASKED QUESTIONS

Q: What kind of charger should we use for the speaker? A: All common USB chargers can be used, while we suggest the ones 5V/2A or above

Q: What if there is noise or discontinuous sound when playing?

A: The speaker can be normally used within 10m under no obstruction environment If it is over 10m or with obstruction, there might be noise or discontinuous sound.

- Q: Why will the speaker shut down automatically when it is working ? A: When there is no bluetooth pairing for above 10 minutes or no playing for 30 minutes in aux in mode, the speaker will shut down automatically to reduce power consumption
- Q: The speaker cannot connect the once-paired cellphone? A: First, remove the speaker's pairing name from the cellphone's Bluetooth list and then short press the power button twice quickly to restart paring mode.
- Q: What is the priority play order for Bluetooth and Aux mode? A: Default mode is bluet node, but when insert in aux in cable, aux in mode will have the priority.

Q: The speaker cannot be started up in a normal situation? A: Please plug in the charger and try in a few minute

PRECAUTIONS FOR USING

- 1. Pls charge the speaker once a month if you don't use it for long time to avoid excessive battery consumption.
- 2. Pls use the speaker in ordinary temperature, pls don't use it in dusty, damp and
- dry environment; 3. Pls avoid to fall or knock the speaker by hard object which will cause appearance or component damage. 4. Pls don't disassemble or repair the speaker,it may cause damage to speaker.

This speaker supports mobile phones and tablet PCs etc. Here this User Manual is illustrated based on mobile phones