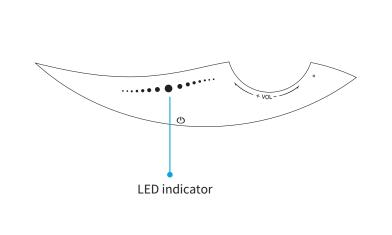
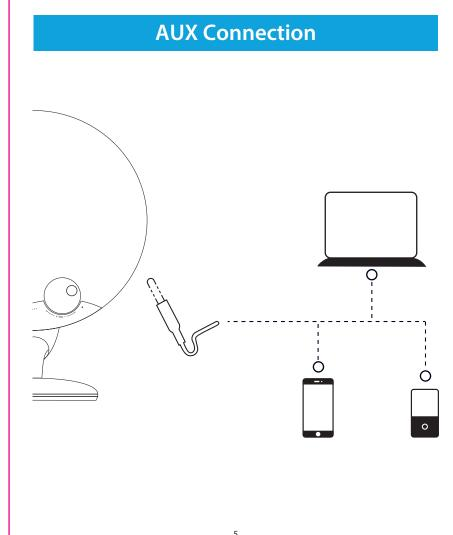


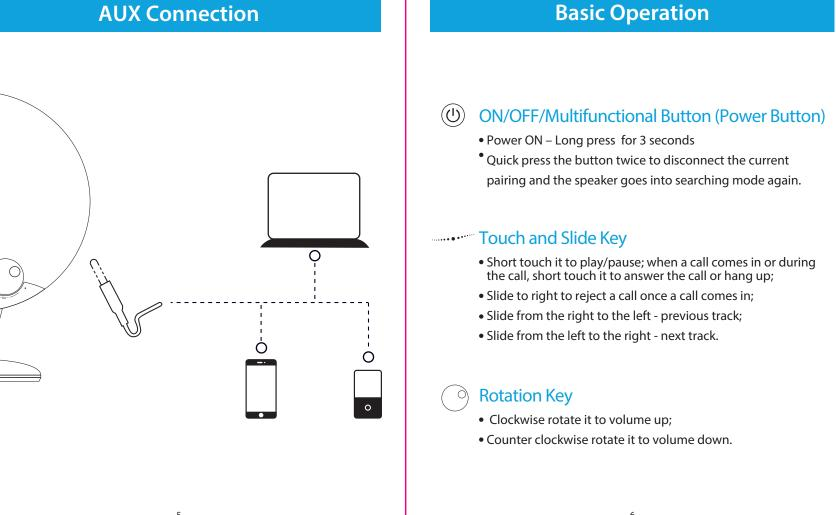
How to operate TWS pairing function



Step3 Pairing Success The LED stays blue once the pairing is done.

TechBrands by Electus Distribution Pty. Ltd 320 Victoria Rd, Rydalmere NSW 2116 Australia Ph: 1300 738 555 Int'l: +61 2 8832 3200 Fax: 1300 738 500 Made in China





LED Definition
The default is Bluetooth mode – Blue LED flashes quickly (in searching status). When a 3.5mm AUX cable is inserted, it goes AUX mode automatically, the green LED stays ON.
Blue LED stays ON in normal status.
When it goes out of Bluetooth distance, it goes into searching mode and the blue LED flashes quickly. It will shut down automatically after 10 minutes without pairing.
Blue LED flashes quickly.
The left blue LED blinks once.
The right blue LED blinks once.

searching mode.

LED Instructions

TWS Pairing
Turn on two devices, short press (a) respectively and hear TWS prompt sound, both of them will automatically connect. They will connect automatically if they connected before.
The blue LED indicators of master device flash after pairing successfully, another device LED indicator keep on with successfully connected prompt sound, last step is searching and pairing bluetooth and enjoy

Disconnect TWS Pairing

your musics.

Short press (b) and disconnect TWS pairing mode, blue LED indicator quickly flash with prompt sound. Under TWS pairing status: Short press@any device of them,it will be disconnect TWS pairing made and entering standalone mode.

Attention, Bluetooth pairing should be connected after TWS pairing connected successfully.

Specifications

Bluetooth Version:	5.0
Output Power:	29WRMS
Transmission Range:	Up to 10m
Frequency Response:	60Hz-20kHz
Power:	18VDC, 2A
Power Consumption:	≤0.5W(Max)
Audio Sources:	Bluetooth, 3.5mm Aux
Dimensions:	340x 260 x 175mm

Frequently Asked Questions

Q: What if there is noise or discontinuous sound when playing?

A: The speaker can be normally used within 10m under no obstruction environment. If it is over 10m or with obstruction, there might be noise or discontinuous sound.

Q: Why will the speaker shut down automatically when it is working?

A:When there is no bluetooth pairing or AUX IN within 10 minutes, the speaker will shut down automatically.

Q: The speaker cannot connect the once-paired cellphone.

A: First, remove the "XC-5250" from the cellphone's Bluetooth list and then short press the Bluetooth Disconnection Button to restart paring mode.

A: The priority is AUX IN input, phone call in Bluetooth mode and then playing music Bluetooth mode.

* This speaker supports mobile phones and tablet PCs etc. Here this User Manual is illustrated based on mobile phones.