WC7717

HDMI AV Docking Station

This accessory is compatible with the following:

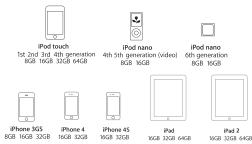
Specification:

- Unit size: 72 x 68 x 28.5 mm
- Video/audio output format: HDMI, stereo audio
- Working mode current: 350 mA(not include the charge current)
- Charger for iPod/ iPhone/ iPad



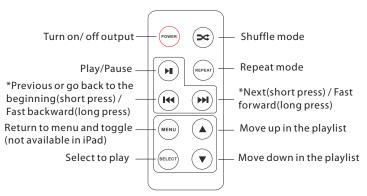
Product Features:

- High definition up to 1080p video output
- Play videos, pictures and music from iPod/iPhone/iPad to TV, projector or home stereo systems etc devices
- IR remote for full function control of music and video playing
- Charging iPod/ iPhone/ iPad through USB port
- Synchronize iPod/ iPhone/ iPad to PC through USB port



Remote controller:

The remote controller is used to control the play of videos and songs. The definition of the keys is described below:



* In the video playing, Im/ Phi will return to the playlist but not previous/ next when short pressed.



HDMI AV Docking Station

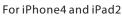
HDMI AV Docking Station

WC7717

Installation:

Before insert iPod/ iPhone/ iPad to the dock, please put the corresponding silicone case on the dock to protect the product and make it stable.





The thin one

For iPad

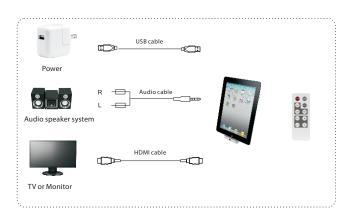
Interface:





Operation:

- 1) Play videos and music to TV: dock your iPod/ iPhone/ iPad to the 30pin connector, connect the USB port to the USB power adaptor, then connect the HDMI port to the TV or other display device(or connect the audio jack to the stereo active speaker).
- 2) Charging:connect the USB port to the USB power adaptor with USB cable.
- 3) Sync: connect the USB port to the PC with USB cable.
- Power adaptor output requirement: 5V/1A for iPod/ iPhone,
 5V/ 2.1A for iPad, USB interface.



HDMI AV Docking Station

