1:20 SCALE



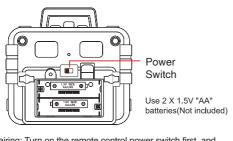
# R/C RACE CAR WITH SMOKE SPRAY

# **USER MANUAL**

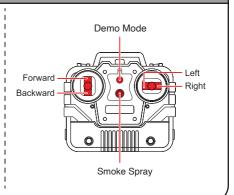


- · Non-rechargeable battery is not to be recharged.
- Only batteries of the same or equivalent type as recommended are to be used.
- · Batteries are to be inserted with the correct polarity.
- Exhausted batteries are to be removed from the toy.
- The supply terminals are not to be short-circuited.
- · Do not mix old and new batteries.
- Do not mix alkaline, standard (carbon zinc) or rechargeable (nickel cadmium) batteries.
- · Please take out batteries when not in use.
- Keep this package for reference since it contains important information.

### Remote Control



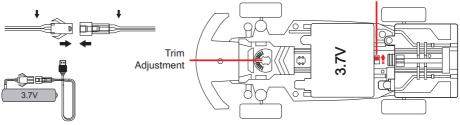
Pairing: Turn on the remote control power switch first, and then turn on the car power switch. When the remote control light changes from flashing to constant lighting, pairing is completed. Trim Adjustment: Adjust the jog lever on the bottom of the car so that the car can drive along a straight line.

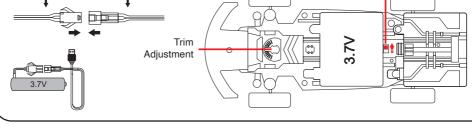


Power Switch

# **Battery Installation**

Connect the battery connector together with the USB charging cable.









Distributed by:

Electus Distribution Pty Ltd 46 Eastern Creek Dr.

Eastern Creek NSW 2766 Australia Ph 1300 738 555

Int'l +61 2 8832 3200

Fax 1300 738 500

#### **SPECIFICATIONS**

- Speed: Up to 12km/h
- Frequency: 2.4GHz
- Remote Control Range: 30m
- Play Time: Up to 15 Minutes
- Spray Time: Up to 7 Minutes
- Charging Time: 180 Minutes
- · Batteries:

Car: 3.7V Li-ion, 500mA (Included) Remote: 2 x AA (Not Included)

• Dimensions: 240(L) x 130(W) x 50(H)mm